() samet

sliding DOOR SYSTEMS





SMT 110 † LUS

- Easy assembly and disassembly the doors with the easy assembly kit.
- Excellent Soft Close System
- Compact and light design
- Custom wheel material for silent function
- 80 kg carrying capacity
- High quality bearing wheels
- Suitable for different cover thicknesses with adjustable external and internal cover mechanism
- Suitable for cover thickness up from 18 mm up to 50 mm
- 20 mm inner top mechanism adjustment feature
- Locking item is used for stability
- Suitable hole sizes for mass production



Product is sold as a set.

- Soft-Close mechanism is included in set.
- Upper rail operates with double lower rail.



Standard Set Includes



	Adjustable Lower Wheel Mechanism	External Top Mechanism	Internal Top Mechanism	Soft-Close Mechanism	Safety Stopper	Brake Connection Elements	Easy Assembly Kit
SET CODE	PIECE	PIECE	PIECE	PIECE	PIECE	PIECE	PIECE
128009126 2 Door	4	2	2	4	4	8	4
128009127 3 Door - 2 Inner +1 Outer Doo	r 6	2	4	4	6	8	6
128009128 3 Door - 2 Outer+1 Inner Doo	r 6	4	2	4	6	8	6
128009129 4 Door- 2 Outer+2 Inner Doo	or 8	4	4	4	8	8	8

Mechanisms					
DESCRIPTION	CODE	UNIT			
SMT110 Plus Upper Guided Sliding Door System (2 Door)	128009126	1 Set			
SMT110 Plus Upper Guided Sliding Door System (3 Door - 2 Inner +1 Outer Door)	128009127	1 Set			
SMT110 Plus Upper Guided Sliding Door System (3 Door - 2 Outer+1 Inner Door)	128009128	1 Set			
SMT110 Plus Upper Guided Sliding Door System (4 Door- 2 Outer+2 Inner Door)	128009129	1 Set			

SMT 110 Plus Upper Guided Sliding Door System Aluminium Upper and Lower Rails



60/75/80 Kg Aluminium Single Female Lower Rail 1280184411250 - 1280184411300



75 kg Alůminyum Single Female Lower Rail 128018471250 - 128018471300

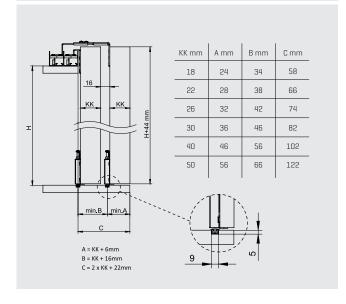


SMT 110/100 Plus Aluminium Upper Rail

1280185711250 1280185711300

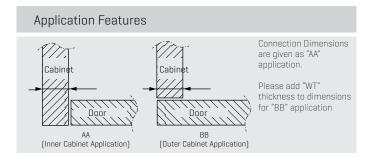
Aluminium Upper and Lower Rails		
DESCRIPTION	CODE	LENGTH
SMT 110/100 Plus Aluminium Upper Rail	1280185711250	2500 mm
SMT 110/100 Plus Aluminium Upper Rail	1280185711300	3000 mm
60/75/80 kg Aluminium Single Female Lower Rail	1280184411250	2500 mm
60/75/80 kg Aluminium Single Female Lower Rail	1280184411300	3000 mm
75 kg Alüminyum Single Female Lower Rail	128018471250	2500 mm
75 kg Alüminyum Single Female Lower Rail	128018471300	3000 mm

Space Requirement in Cabinet

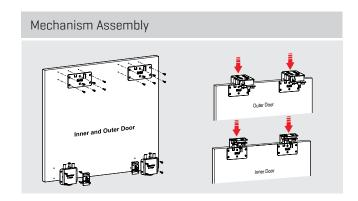


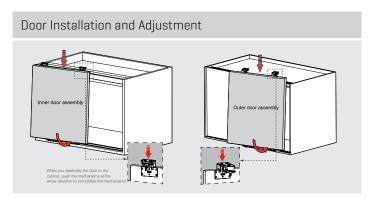
Bottom Rail Assembly and Fixing

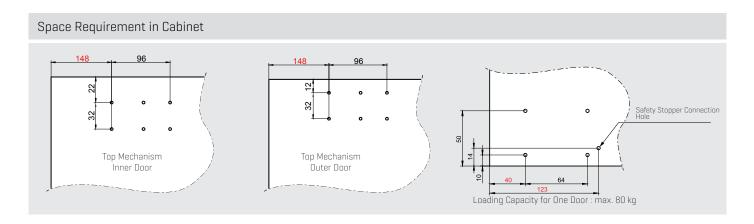


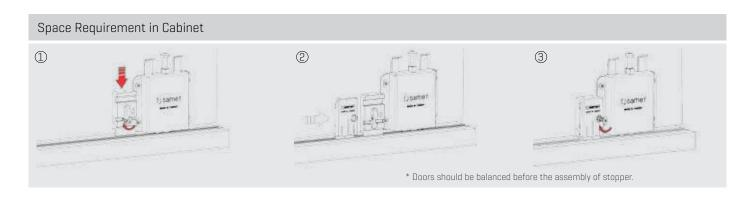


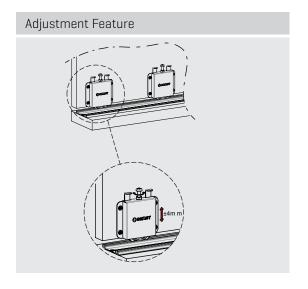


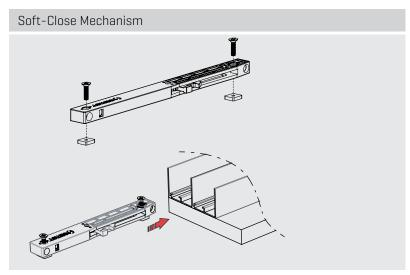

















- Easy assembly and disassembly opportunity
- Excellent Soft Close System
- Compact and light design
- Custom wheel material for silent function
- 80 kg carrying capacity
- High quality bearing wheels
- Suitable for different cover thicknesses with adjustable external and internal cover mechanism
- Suitable for cover thickness up from 18 mm up to 50 mm
- 20 mm inner top mechanism adjustment feature
- Locking item is used for stability
- Suitable hole sizes for mass production



Product is sold as a set.

- Soft-Close mechanism is included in set.
- Upper rail operates with double lower rail.



Standard Set Includes



	Adjustable Lower Wheel Mechanism	External Top Mechanism	Internal Top Mechanism	Soft-Close Mechanism	Safety Stopper	Brake Connection Elements
SET CODE	PIECE	PIECE	PIECE	PIECE	PIECE	PIECE
128009116 2 Door	4	2	2	4	4	8
128009111 3 Door - 2 Inner +1 Outer Door	6	2	4	4	6	8
128009121 3 Door - 2 Outer+1 Inner Door	6	4	2	4	6	8
128009131 4 Door- 2 Outer+2 Inner Door	8	4	4	4	8	8

Mechanisms					
DESCRIPTION	CODE	UNIT			
SMT100 Plus Upper Guided Sliding Door System (2 Door)	128009116	1 Set			
SMT100 Plus Upper Guided Sliding Door System (3 Door - 2 Inner +1 Outer Door)	128009111	1 Set			
SMT100 Plus Upper Guided Sliding Door System (3 Door - 2 Outer+1 Inner Door)	128009121	1 Set			
SMT100 Plus Upper Guided Sliding Door System (4 Door- 2 Outer+2 Inner Door)	128009131	1Set			

SMT 100 Plus Upper Guided Sliding Door System Aluminium Upper and Lower Rails



60/75/80 Kg Aluminium Single Female Lower Rail 1280184411250 - 1280184411300



75 kg Alüminyum Single Female Lower Rail

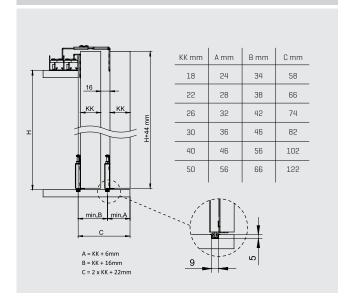
128018471250 - 128018471300



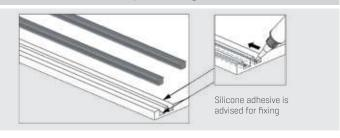
SMT 110/100 Plus Aluminium Upper Rail 1280185711250 1280185711300

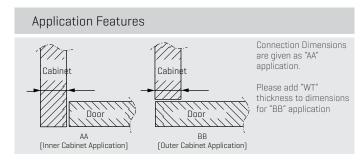
Aluminium Upper and Lower Rails					
DESCRIPTION	CODE	LENGTH			
SMT 110/100 Plus Aluminium Upper Rail	1280185711250	2500 mm			
SMT 110/100 Plus Aluminium Upper Rail	1280185711300	3000 mm			
60/75/80 kg Aluminium Single Female Lower Rail	1280184411250	2500 mm			
60/75/80 kg Aluminium Single Female Lower Rail	1280184411300	3000 mm			
75 kg Alůminyum Single Female Lower Rail	128018471250	2500 mm			
75 kg Alüminyum Single Female Lower Rail	128018471300	3000 mm			

Space Requirement in Cabinet

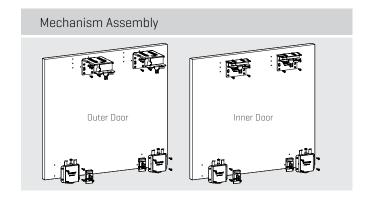


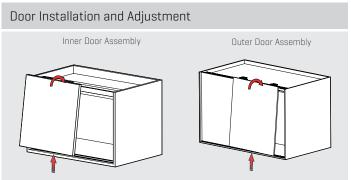
Bottom Rail Assembly and Fixing

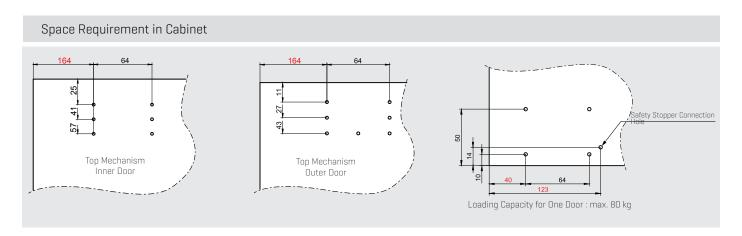


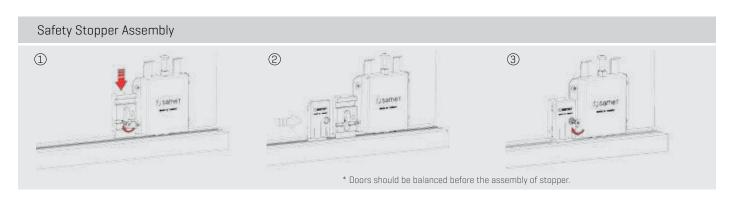


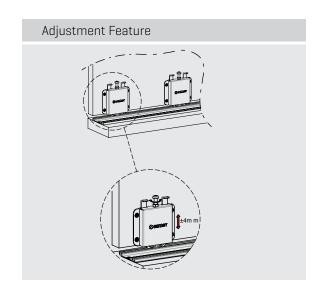


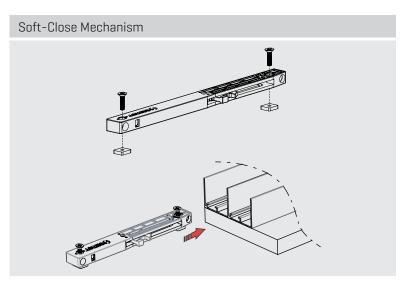













Upper Guided Sliding Door System

- Easy assembly and disassembly opportunity
- Small and elegant brake design
- Compact and light design
- Custom wheel material for silent function
- 80 kg carrying capacity
- High quality bearing wheels
- Suitable for different cover thicknesses with adjustable external and internal cover mechanism
- Suitable for cover thickness up from 18 mm up to 50 mm
- 20 mm inner top mechanism adjustment feature
- Locking item is used for stability
- Suitable hole sizes for mass production



Product is sold as a set.

- Soft-Close mechanism is included in set.
- Upper rail operates with double lower rail.



Upper Guided Sliding Door System

Standard Set Includes



	Adjustable Lower Wheel Mechanism	External Top Mechanism	Internal Top Mechanism	Soft-Close Mechanism	Safety Stopper	Brake Connection Elements
SET CODE	PIECE	PIECE	PIECE	PIECE	PIECE	PIECE
128009100 2 Door	4	2	2	4	4	8
128009102 3 Door - 2 Inner +1 Outer Door	6	2	4	4	6	8
128009103 3 Door - 2 Outer+1 Inner Door	6	4	2	4	6	8
128009104 4 Door- 2 Outer+2 Inner Door	8	4	4	4	8	8

Mechanisms		
DESCRIPTION	CODE	UNIT
SMT100 Upper Guided Sliding Door System (2 Door)	128009100	1 Set
SMT100 Upper Guided Sliding Door System (3 Door - 2 Inner +1 Outer Door)	128009102	1 Set
SMT100 Upper Guided Sliding Door System (3 Door - 2 Outer+1 Inner Door)	128009103	1 Set
SMT100 Upper Guided Sliding Door System (4 Door- 2 Outer+2 Inner Door)	128009104	1 Set

SMT 100 Upper Guided Sliding Door System Aluminium Upper and Lower Rails



60/75/80 Kg Aluminium Single Female Lower Rail 1280184411250 - 1280184411300



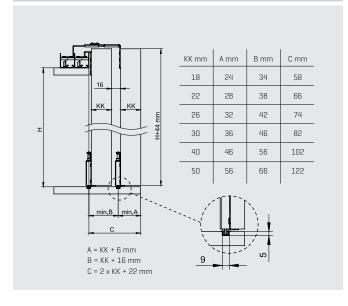
75 kg Alůminyum Single Female Lower Rail 128018471250 - 128018471300



SMT 110/100 Plus Aluminium Upper Rail 1280185711250 1280185711300

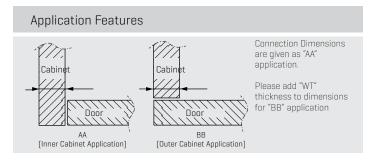
Aluminium Upper and Lower Rails		
DESCRIPTION	CODE	LENGTH
SMT 110/100 Plus Aluminium Upper Rail	1280185711250	2500 mm
SMT 110/100 Plus Aluminium Upper Rail	1280185711300	3000 mm
60/75/80 kg Aluminium Single Female Lower Rail	1280184411250	2500 mm
60/75/80 kg Aluminium Single Female Lower Rail	1280184411300	3000 mm
75 kg Alüminyum Single Female Lower Rail	128018471250	2500 mm
75 kg Alüminyum Single Female Lower Rail	128018471300	3000 mm

Space Requirement in Cabinet

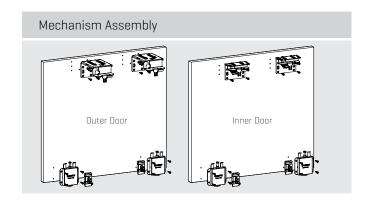


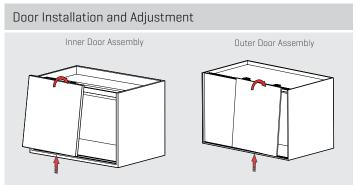
Bottom Rail Assembly and Fixing

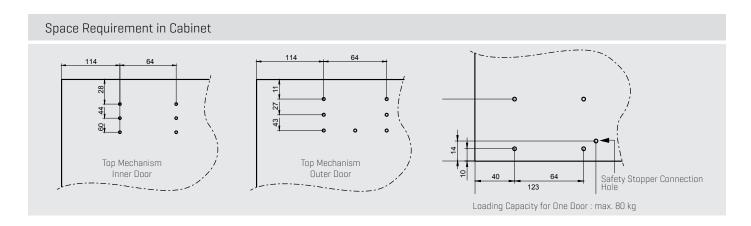


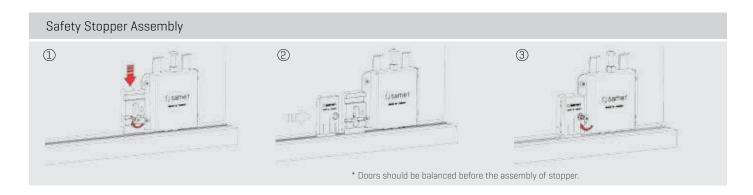


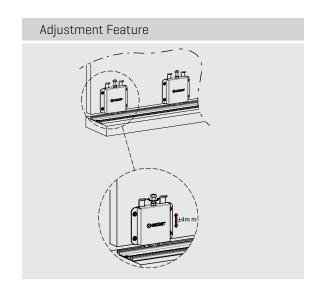
Upper Guided Sliding Door System

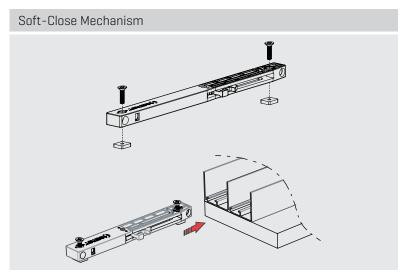












Upper Mounted Sliding Door System

- Easily assembly and disassembly opportunity
- Long life and silent function
- High quality bearing wheels
- 50 kg carrying capacity
- Adjustable and nonadjustable alternatives
- 7 mm adjustment
- Suitable for cover thickness up to 22 mm
- Left and right usage of soft close mechanisms





Packaging

Product inner door set and product outer door set sell seperately.

- 1 set inner and 1 set outer door mechanism for 1 cabinet.
- Soft-close mechanism is not include in set.
- There are 12 sets in 1 package.



Upper Mounted Sliding Door System

Standard Set Includes











Inner Door Top Mechanism x1

Inner Door Top Mechanism x1

Inner Door Bottom Mechanism x2

Aluminium Upper and Lower Rails



SMT500 Upper Hanger Rail 1280185811250 - 1280185811300



Optional

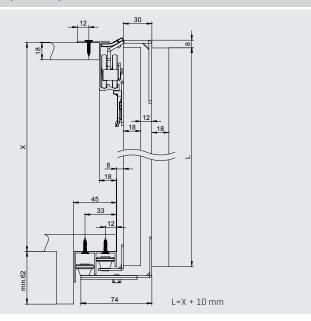


Mechanisms		
DESCRIPTION	CODE	UNIT
SMT 500 Non-Adjustable Upper Mounted Rear Door Mechanism	12800952	Set
SMT 500 Upper Mounted Front Door Mechanism	12800953	Set
SMT 500 Soft-Close Mechanism	1280111	Set

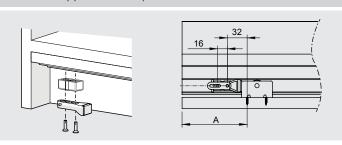
Upper Rails		
DESCRIPTION	CODE	LENGTH
SMT500 Upper Hanger Rail	1280185811250	2500 mm
SMT500 Upper Hanger Rail	1280185811300	3000 mm

Lower Rails		
DESCRIPTION	CODE	LENGTH
SMT500 Lower Rail	1280185821250	2500 mm
SMT500 Lower Rail	1280185821300	3000 mm

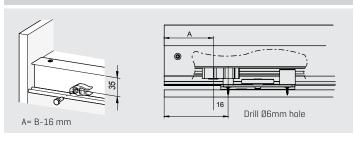
Space Requirement in Cabinet



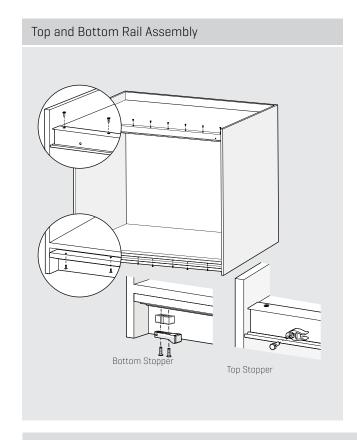
Bottom Stopper Assembly

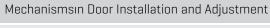


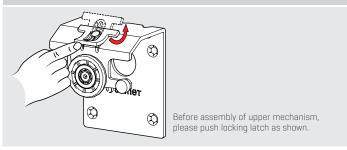
Top Stopper Assembly

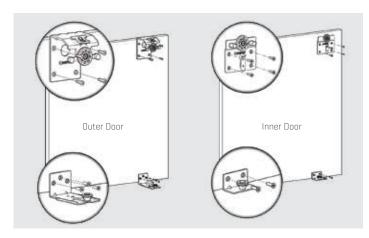


Upper Mounted Sliding Door System

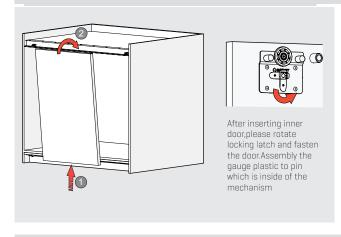


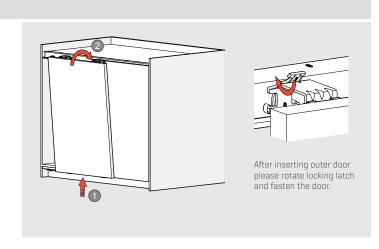




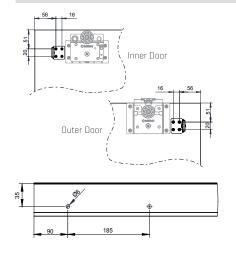


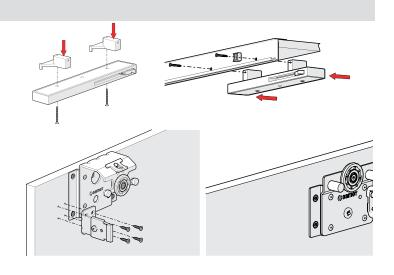
Assembly of Doors





Soft-Close Mechanism Assembly





SMT 500 ADJUSTABLE

Upper Mounted Sliding Door System

Standard Set Includes



Inner Door Mechanism







Adjustable Inner Door Top Adjustable Inner Door Top Mechanism x1 Mechanism x1

Inner Door Bottom Mechanism x2

Aluminium Upper and Lower Rails



SMT500 Upper Hanger Rail 1280185811250 - 1280185811300



SMT500 Lower Rail 1280185821250 - 1280185821300

Optional

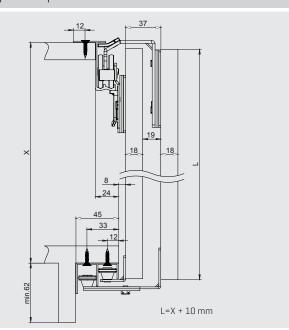


Mechanisms		
DESCRIPTION	CODE	UNIT
SMT 500 Adjustable Upper Mounted Rear Door Mechanism	12800950	Set
SMT 500 Adjustable Upper Mounted Front Door Mechanism	12800951	Set
SMT 500 Airbrake Soft-Close Mechanism	1280111	Set

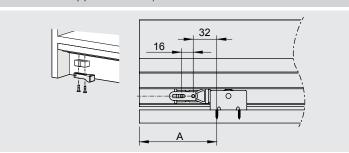
Upper Rails		
DESCRIPTION	CODE	LENGTH
SMT500 Upper Hanger Rail	1280185811250	2500 mm
SMT500 Upper Hanger Rail	1280185811300	3000 mm

Lower Rails		
DESCRIPTION	CODE	LENGTH
SMT500 Lower Rail	1280185821250	2500 mm
SMT500 Lower Rail	1280185821300	3000 mm

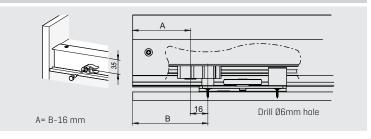
Space Requirement in Cabinet



Bottom Stopper Assembly

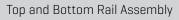


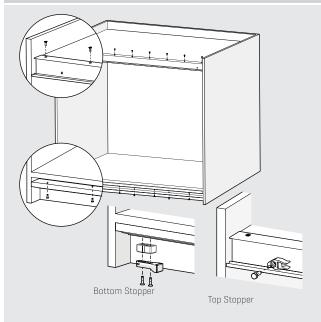
Top Stopper Assembly



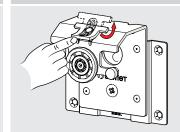
SMT 500 ADJUSTABLE

Upper Mounted Sliding Door System

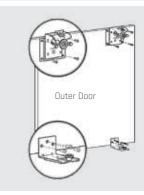


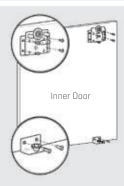


Mechanismsın Door Installation and Adjustment

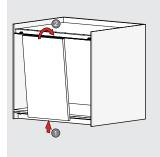


Before assembly of upper mechanism, please push locking latch as shown.





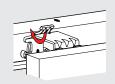
Asssembly of Doors

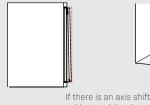


After inserting inner door,please rotate locking ratch and fasten the door.



After inserting outer door, please rotate locking latch and fasten the door.

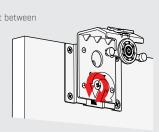




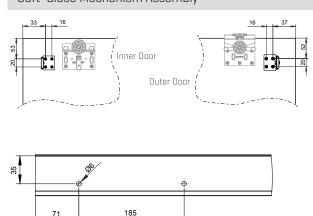




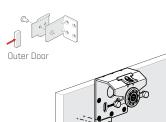
If there is an axis shift between cabinet and the door, please adjust from adjusting screw

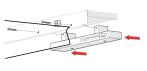


Soft-Close Mechanism Assembly















SMT 75T

Adjustable Tween Sliding Door Mechanism

- 75 kg carrying capacity
- Smoothly and silently running
- 8 mm upwards/downwards adjustability

Packaging


- There are 24 sets in a package.
- There are 4 mechanisms in a set.
- Soft-close mechanism is not include in set.



SMT 75T ADJUSTABLE

Adjustable Tween Sliding Door Mechanism







Standard Set Includes



Adjustable Wheel Mechanism x4

Optional



Soft-Close Mechanism 1280109

Aluminium Upper and Lower Rails



60/75/80 kg Aluminium Single Female Lower Rail 1280184411250 1280184411300



75 kg Alu.Lux Double Female Rail+Cover 1280184421250 1280184421300



75 kg Alu.Eco.Double Female Rail 1280184821250 1280184821300



75 kgAlu. Single Female Rail 128018471250 128018471300

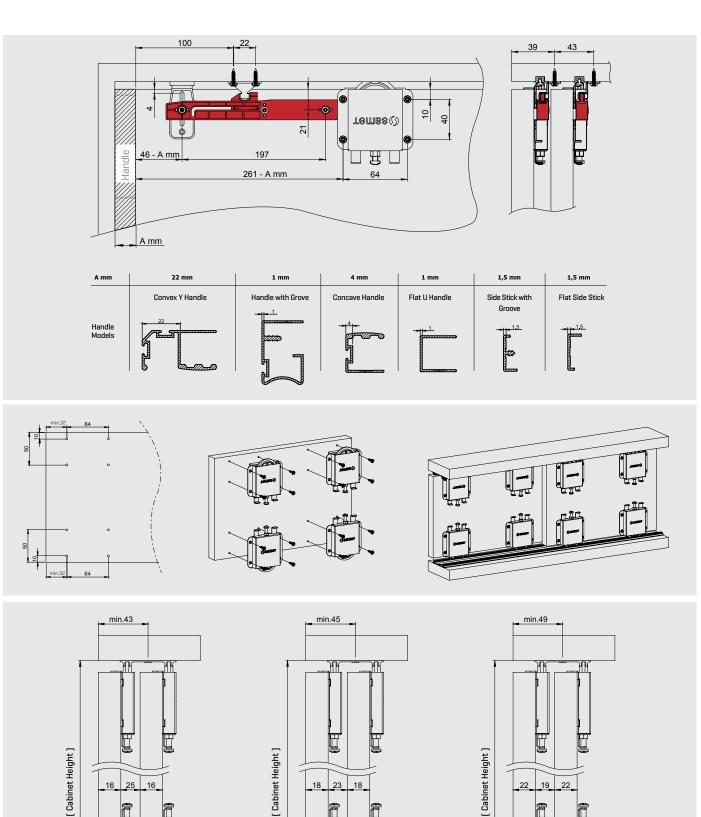


Flat Series Alu.Double Female Rail +Cover 1280184011250 1280184011300

1280184011300 It can not be used with 22 mm door thickness.

75 kg Adjustable Tween Sliding Door Mechanism DESCRIPTION CODE FOR ONE DOOR PACKAGE SMT 75 T Adjustable Tween Sliding Door Mechanism Mekanizması 12800975T 1 Set 1 Door Set/Carton-96 Door Set/Box 75 kg Soft-Close Mechanism 1280109 1 Set 1 Set/Carton-48 Set/Box

Lower / Upper Rails			
DESCRIPTION	CODE	LENGTH	PACKAGE
60, 75, 80 kg Aluminium Single Female Lower Rail	1280184411250	2,5 mt / Length	24 Pcs/Box
60, 75, 80 kg Aluminium Single Female Lower Rail	1280184411300	3 mt / Length	24 Pcs/Box
75 kgAlu.Lux Female Double Rail	1280184421250	2,5 mt / Length	12 Pcs/Box
75 kgAlu.Lux Female Double Rail	1280184421300	3 mt / Length	12 Pcs/Box
75 kg Alu.Eco Female Double Rail	1280184821250	2,5 mt / Length	12 Pcs/Box
75 kg Alu.Eco Female Double Rail	1280184821300	3 mt / Length	12 Pcs/Box
75 kg Aluminium Single Female Lower Rail	128018471250	2,5 mt / Length	48 Pcs/Box
75 kg Aluminium Single Female Lower Rail	128018471300	3 mt / Length	48 Pcs/Box
Flat Series Alu.Double Female Rail+Cover	1280184011250	2,5 mt / Length	12 Pcs/Box
Flat Series Alu.Double Female Rail+Cover	1280184011300	3 mt / Length	12 Pcs/Box



min.45

min.43

NOTE;DIMENSIONS,SHOWN IN BRACKETS ARE VALID FOR "18 mm" AND "22 mm" DOOR THICKNESSES.

min.49



samet.com.tr







f facebook.com/SametGroup
twitter.com/SametGroup
in linkedin.com: Samet Kalıp ve Madeni Eşya San. ve Tic. A.Ş.